# modular



# FabricPopUp.com

08454700845

<9m<sup>2</sup> Stands 9m<sup>2</sup>-12m<sup>2</sup> Stands 15m<sup>2</sup>-25m<sup>2</sup> Stands Reconfigurable 30m<sup>2</sup> + Stands

they be

# Introduction

WWW.4GR.CO.UK

OUR GOOD RECEPTIO

Exhibitions are one of the best ways to showcase your company and its product range whilst reaching your target audience with face to face interaction.

Your stand will need to make an immediate impression and catch the attention of passers by whilst at the same time stand apart from your competitors.

Modular exhibition stands can be on the grandest scale or simple in their design – either way they can be impressive yet cost effective. The beauty of Modular stand designs is that they are flexible, re-configurable and most importantly re-usable, meaning you have total freedom to re-create your existing stand to use time and time again whilst maximising your ROI.

Build a wide range stand styles using a choice of Linear/Vector, Vector Lite, T3, Arena 4 Gantry, Panel and Pole, Formulate and portable display products.

You can choose from a wide selection of stand designs throughout this brochure, or talk to our 3D Design team who will work with you to create a stand that will impress everyone who sees it.



reconfigurable flexible reusable modular custom portable







We can even make wooden crates to protect your investment.

# **Reconfigurable** {to change the shape or formation of; stand solutions



 Purchase your Modular stand –
 Select from custom designs or have a stand designed for you using standard components

**2** Re-configure your stand using existing components or increase the size by adding new sections

he taste of natur

remodel; restructure}

Modular stands are flexible and re-usable. Purchase your stand just once and when you need to use it again simply re-configure the design selecting only the components required, or add to it to fit your new space and together with fresh graphics your stand will look completely different at a fraction of the cost!


he taste of nature

Update your graphics to create a brand new look from your existing stand



#### <9m² Stands







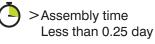


Cost effective and interesting way of creating an exhibition stand using Linking banner kits.

Create a large area for your message at a fraction of the cost using two Premium roller banners with a suspended graphic in between.

Complete the area using an Oyster case which converts into a large table top counter with storage and shelving within.

Constructed using Premium roller banners with banner linking kit



>Based on 1 person assembly

Hardware weights and cases required



Hardware weight: 56kg approx

Hardware cases: 1 x 56kg Oyster moulded case


\*Based on Barracuda banner











Formulate is a quick and easy stand system that looks spectacular with its sweeping lines and large visual graphic area.

The back walls are aluminium structures which are easy to assemble with fabric graphic socks that fit snugly around the frame.

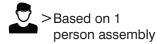
Add Funky shapes that clip onto the back wall with specially designed clamps, add a smaller formulate table top version for further detail. With exciting imagery these stands can really give the wow factor for minimal investment.

All frames can hold optional low voltage lighting and all are supplied in a carry bag for transportation.

Constructed using Formulate back wall and Ladder Funky Shape.



>Assembly time Less than 0.25 day



Hardware weights and cases required



Hardware weight: 18kg approx

Hardware cases: 1 x 7kg, 1 x 6.5kg, 1 x 4.5kg

#### <9m² Stands







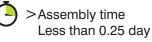


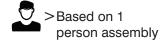
Stealth is a modular, linkable banner system designed to create seamless graphic displays, providing a highly portable and easy-to-use backdrop for all types of applications.

Link four banners together with magnetic strips and joining panels, position at different angles to suit your space.

Graphic panel can be cut out to support tv monitor, attach lights overhead. Complete display with counter to welcome your guests.

Constructed using four Stealth banners.





Hardware weights and cases required



Hardware weight: 76kg

Hardware cases: 2 x counter bags, 1x standard 1050x550x160 bag 2 x padded bags for lights, 2 x 7.2kg Stealth cases









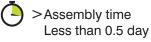
Pop-up displays are aptly named as they pop up and click into place using magnetic locking arms, graphics are attached using mag bars.

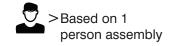
Displays can be as simple as you want or create large exhibition areas at a very cost effective price.

Connect three frames together with linking panels to create a flowing design complete with centre cut out and tv monitor.

For extra impact and height add a four quad Pop-up tower; for storage and shelving there is also a Pop-up counter available.

**Constructed** using three Pop-up frames and Pop-up tower.





Hardware weights and cases required



Hardware weight: 53kg

Hardware cases: 1 x 15kg Elipse moulded case 2 x 15kg Zeus moulded case 1 x Pop-up counter bag

2000mm

- Standard configurations from 9m<sup>2</sup> 12m<sup>2</sup>
- Packed in bags or crates
- Self-assembly

>1 day 2 people

stands





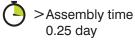


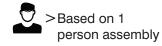
Single back wall, open on three sides. A basic stand design to suit the cost conscious pocket whilst offering a smart stand solution.

The plain yet spacious back wall allows for literature shelving, poser table, tv monitor and lighting.

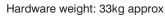
As there is only a single back wall this allows plenty of floor space for a counter and chair to welcome guests

Constructed from Linear vector with magnetic tape and PVC graphics.





Hardware weights and cases required





Hardware cases: 1 x 19kg, 1 x counter bag







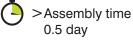


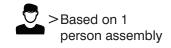


Open on two sides this stand has plenty of space for a bar table and stools, poser table plus a welcome counter.

The sharp design also allows for literature shelves on the edges of the stand and over panel lighting.

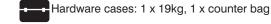
**Constructed** from Linear vector with magnetic tape and PVC graphics.





Hardware weights and cases required

Hardware weight: 33kg approx



3000mm







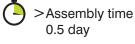


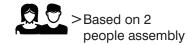
A U shaped stand design with three walls and open at the front, offering a little more privacy from neighbouring exhibitors.

The design still allows space for table and four chairs, a poser table and a welcome counter.

The straight walls offer plenty of area for tv monitors and literature racking plus plenty of overhead lighting.

**Constructed** from Linear vector with magnetic tape and PVC graphics





Hardware weights and cases required




Hardware weight: 60kg approx

Hardware cases: 1 x 7kg case, 1 x 19kg, 1 x counter bag





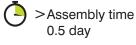


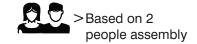


Simple yet interesting design. Free-standing recessed cube with shelving and suspended acrylic poster holders.

Use striking imagery for the back walls to draw the customer in. Open on three sides with cube style counter plus room for table and chairs.

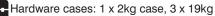
Constructed from Linear vector using textile fabric graphics





Hardware weights and cases required

Hardware weight: 180kg approx



3000mm







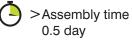
Simple design with one shaped back wall, allowing easy access onto your stand.

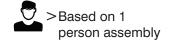
Straight and curved panels allow for interesting multi dimensional graphics, use lighting for the ultimate effect.

With plenty of space for accessorising and room for a welcome counter, this is a very cost effective design for when you have limited space.

Constructed from Linear vector with PVC graphics







Hardware weights and cases required

Hardware weight: 51kg approx




Hardware cases: 1 x 2.82kg case, 1 x 19kg, 1 x Counter Bag





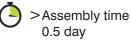




Unusual and interesting stand design, open on two sides with centre meeting pod combining a storage cupboard and business seating area with room for four chairs and a table.

Complete with over panel lighting, literature holders and tv monitor.

Constructed from Linear vector with PVC graphics





Hardware weights and cases required

Hardware weight: 126kg approx

Hardware cases:1 x 0.4kg case, 1 x 2kg case, 2 x 8.6kg, 3 x 19kg





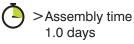
Eye-catching shaped display and counter which offers access from three sides.

Recessed alcoves providing space for acrylic shelves. Plenty of floor space allowing for large counter and literature stands

Constructed from Linear vector with textile fabric and PVC graphics







>Based on 2 people assembly

Hardware weights and cases required

Hardware weight: 119kg approx



Hardware cases: 3 x 2.82kg, 1 x 5.24kg, 3 x 19kg, 1 x counter bag

3000mm





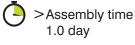


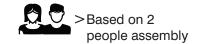
Clever design which is open on three sides with a straight back wall. Large counters positioned close to back of the stand with plenty of counter space for monitors.

Tall Linear vector graphic panels are attached behind each counter for extra branding or graphics options. Floor is left clear and open welcoming customers onto the stand.

Constructed from Linear vector with textile fabric graphics







Hardware weights and cases required

Hardware weight: 102kg approx KG

Hardware cases: 3 x 19kg

### Standard configurations from 15m<sup>2</sup> - 25m<sup>2</sup> Packed in bags or crates

15-25m<sup>2</sup>

Self-assembly or professional install

>2 days



The states





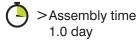




Attractive design open on two sides with tall end columns giving multi dimension to a simple design.

Plenty of room to add bar table and stools plus welcome counter and literature holders. Columns allow the mounting for TV monitors.

Constructed from Linear vector with textile fabric graphic





>Based on 2 people assembly

Hardware weights and cases required



Hardware weight: 117kg approx

Hardware cases: 2 x 9kg, 3 x 19kg, 1 x counter bag

4000mm





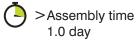




Open on two sides with straight back walls and corner section.

Design allows for integral shelving sheltered by two end panels offering a sense of privacy whilst on the stand. With plenty of room for a welcome counter and table and chairs, you can also accessorise with ambient lighting and tv monitors.

Constructed from Linear vector with PVC graphics



>Based on 2 people assembly

Hardware weights and cases required



Hardware weight: 134kg approx

Hardware cases: 1 x 2kg case, 1 x 9kg, 3 x 19kg, 1 x counter bag

4000mm





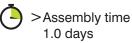
Ultra modern stand with one main back wall with large feature panel in the centre to accommodate tv monitor which is flanked by two recessed shelving areas with hidden lighting.

Stand is open on three sides with two meeting areas at the front shielded from passers-by with two half height walls.

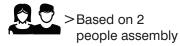
Constructed from Linear vector with textile fabric graphics



C: 23

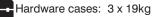


KG



Hardware weights and cases required

Hardware weight: 120kg approx









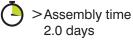




Interesting stand open on two sides with two tall arches that draw attention.

The design flow tempts your customers to walk through the archways, ideal for show casing artwork or information on the large back walls and pillar fronts. Room for table and chairs plus welcome counter, tv monitors and literature holders.

Constructed from Linear vector with textile fabric graphics





Hardware weights and cases required

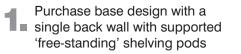
Hardware weight: 104kg approx

Hardware cases: 1 x 7kg case, 1 x 19kg, 1 x counter bag

# **Reconfigurable** {to change the shape or formation of; stand solutions

VLOE

PULCE



PURCH

Add extra panel to create a two sided stand using one of the shelving pods as a corner unit

#### remodel; restructure}



# Perfect stand for re-configuring to suit different space options.

Stand can be redesigned to offer single back wall or open on two sides. Feature towers can be positioned at front of display or incorporated into back wall for extra shelving.

If space is more limited, components can be reduced by taking one of the towers away and using remaining one as part of back wall.

Very attractive design with plenty of shelving and seating options. Room for a counter in all three layouts.

**Constructed** from Linear vector with PVC graphics and in-fill graphic panels


PULCE

 Create a large multi dimensional
 stand using both shelving pods in different locations within the design, plenty of wall space for shelving and integrated seating options

blurring blurring blurring blurring cerulean courage blurable blurrable figure

# Standard configurations from 30m<sup>2</sup> plus Packed in bags or crates

- Packed in bags or crates
- Professional install






#### 30m<sup>2</sup> plus Stands







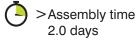


Large impressive stand for when you want to make an impact!

Open on two sides with added dimension using arches along the full length of the stand. Modern designed meeting area using acrylic and in fill panels which allows for a degree of privacy.

Large tower section with lighting for high-line branding. There is plenty of room for table and chairs plus arch panels allow for tv monitors. Further room at the front of the stand for display plinths.

**Constructed** from Linear vector with textile fabric panels and acrylic in-fills.





Hardware weights and cases required

Hardware weight: 374kg approx



Hardware cases: 2 x 9kg case, 9 x 19kg






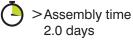


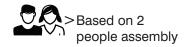
Large striking island stand with curved arches and lighted feature tunnel down the centre with walls either side for graphics or information.

Plenty of space on the outside for branding or presentation using the full length of the walls. Complete with tv monitors and literature holders for information.

**Constructed** from Linear vector with textile fabric graphic panels.







Hardware weights and cases required

KG Ha

Hardware weight: 83kg approx

Hardware cases: 3 x 9kg case, 2 x 19kg





/OD

Storage tower is positioned at the back of the stand and two of the graphic legs are used. Room for counter, tv monitor and literature holder. Branded hanging structure overhead.



VHEVSK

#### 30m<sup>2</sup> plus Stands



Impressive designed island stand with large hanging structure above offering excellent branding and awareness opportunities.

High impact stand with some smart ways to reconfigure. Centre tower can be re-shaped into a back wall; use two, three or four of the graphic legs depending on space. All designs incorporate a welcome counter, literature holders and ty monitors.

For maximum exposure all three designs have a Formulate hanging structure making sure your stand is seen from all corners of the exhibition hall.

Using all components to create a stunning island design complete with large hanging structure over head.

> VHEVSK VODKA

DK





Package Type, Weights & Dimensions



>Hardware weight: 136kg approx



Cases: 1 x 9kg case, 4 x 19kg



### t3 lite and flexi curve kits

lite and flexi

# 

# features at a glance:



#### t3 framework:

#### t3 is ideal for:



Exhibition stands Pop-up shops  $\mathbf{\mathbf{Y}}$ **Display graphics** Y **POS** displays Conferences Customer self build Schools and colleges  $\mathbf{\mathbf{Y}}$ 

# STAND SYSTEM

#### flexi curve structures:

### easy to build from standard kits:

Start your t3 structure with any of the panels illustrated below and just add on until your design is complete. It's as simple as that.



Where laughter

is just not enoug



Le Harve

### some of the great t3 stands available:

Choose from a range of stand designs or working with our 3D Design team create a T3 stand that fits your requirements perfectly

t3 accessories:

Monte Carlo

t3 comes with a great range of optional accessories:

Nantes

accessories include standard table tops, shelving systems, monitor and light brackets, counters and cupboard storage solutions

#### Find out more at



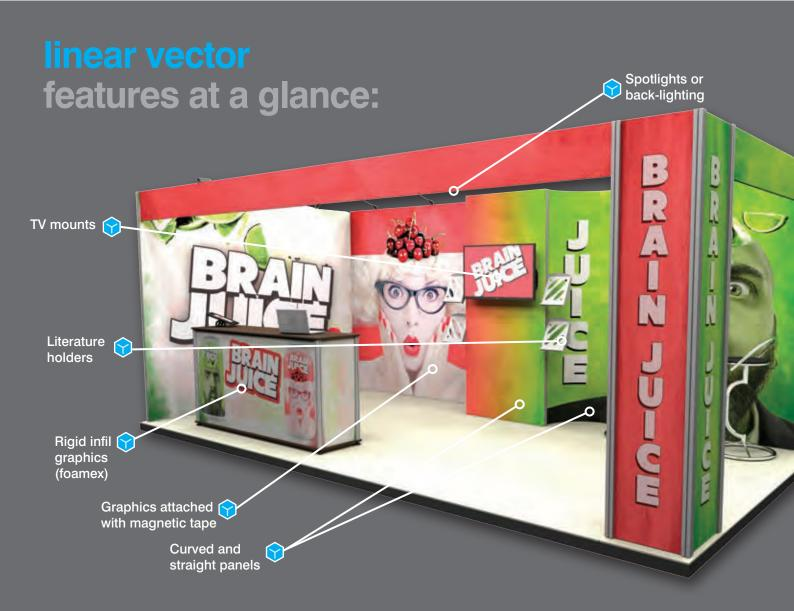
### linear vector

A flexible and durable stand system, linear vector is the perfect solution for your exhibition display.

Each design can provide seamless graphics using either textile fabric graphic, rollable or rigid medias which allows your artwork to flow uninterrupted across your stand.

Complete the look with a choice of accessories including spot lights, LCD brackets, literature holders, tablet holders and tables.

# building bigge



#### linear vector framework:

 $\left( \mathbf{Y} \right)$ High quality stand solution  $(\mathbf{Y})$ Reconfigurable  $(\mathbf{Y})$ Easy to build  $\left[ \right]$ Wall frames are available in LED back lit versions  $(\mathbf{Y})$ Exhibition stand kits also available Durable with Lifetime guarantee  $(\mathbf{Y})$ 

#### linear vector graphics:

Support a choice of graphic fixings including rigid, rollable, spring clip and silicon edged textile fabric

Seamless single or double sided graphic  $\mathbf{\mathbf{Y}}$ walls available

LED back lit panels available for textile fabric graphics

# r has never been easier

#### linear vector fixings and accessories











Acrylic Stacks LN601-LCA



Engraved Thermoformed top Custom Item



450mm Steel Dome Base LN102




Powerspot 1000 PS1000 (Vector light fitting)

Posts



LN618



LN8W



Fluorescent Acrylic Top Caps Available in red, green or blue and in three shapes.



UV Printed table tops



Aluminium literature holder - LN112



Powerspot 1060 LED Floodlight - PS1060S



75mm 8-way





Poser Table LN319



Compass graphic fixing LN502



LCD Brackets 3 types available

#### Beams



50mm oval



Top Caps



Thermoformed Base





iPad holder 360° See page 89

#### Wooden Crates



\*Steel / mag tape is supplied as standard with kits, please specify alternative graphic fixing if required (spring clip fixings will incur an additional charge) Thermoformed available in black, walnut, white, birch and silver

8-wav

LN616

LN501

Slatwall Panel

LN-SL-1000 x 750 Slatwall Leaflet Holder (A4) AH310 Slatwall Hook AH321

Oval Base LN114-S



PVC wing extrusion LN608-1000







### **vector** lite

Vector lite is *the* economical 'hybrid' solution to support every type of graphic required within a small to medium exhibition stand design.


Made from anodised aluminium, Vector lite frame kits are available in standard sizes that can be used on their own or linked together.

This clever system supports rollable, foam, pvc and textile fabric graphics all in one unique extrusion!

# fast and light



#### vector lite is ideal for:



- Easy self build
- Schools and colleges
- Retail environments
- Fast modular solutions

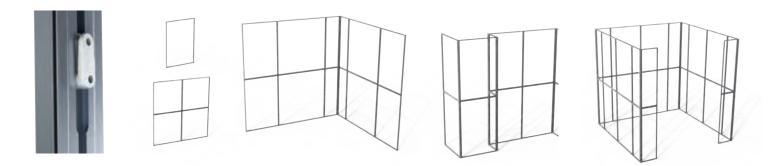
#### vector lite graphics:

- Seamless textile fabric
- 😙 Rollable media 0.5mm thickness
- 😙 Rigid media 2 or 3mm thickness

vector lite graphic fixings and frames



#### vector lite graphic fixings and frames



\*Steel / mag tape is supplied as standard with kits, please specify alternative graphic fixing if required (spring clip fixings will incur an additional charge) Thermoformed table tops available in black, white, birch, silver and walnut.


# MATERIAL4

### formulate

Formulate hanging structures are constructed from tough aluminium tubes with textile fabric graphic socks complete with steel eyelets that fit snugly around the frame using strong hook and loop fastening.

Formulate back walls and 'Funky Shapes' create dramatic back drops for your exhibition using simple tubes that lock into place, complete with graphic fabric socks secured by hook and loop

# formulate lightweight high



#### formulate is ideal for:

Exhibition displays

- Conferences
- Customer self build
- Schools and colleges
- Retail environments
- High visual impact

#### formulate graphics:

Powerstretch, 215gsm fabric for indoor use giving a fully wrapped graphic with great tension due to the elastic qualities of the material

## impact structures

formulate back walls and funky shapes (sold separately)









# take a look at some of the great formulate structures available:

Choose from three back walls, Horizontal Curve, Vertical Curve and Straight. Add funky shapes to give a striking 3D effect to your stand.

funky shapes (sold separately)







### MATTERIAL5 formulate lite

### formulate lite

Looking for a sharp, simple, portable fabric backwall that sets up in 5 minutes? Look no further. The Formulate Lite back drop is one of the easiest and most portable solutions you can find.

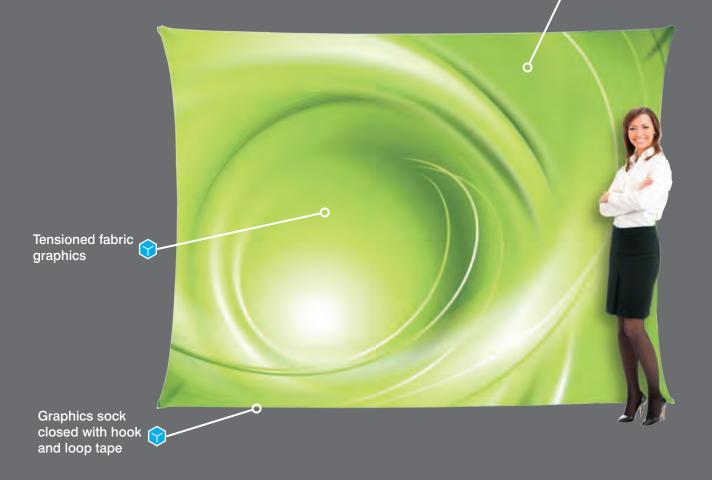
In addition to the standard landscape/horizontal configuration, Formulate Lite can be turned on its side to create a portrait/vertical wall as well.

The sturdy, lightweight 30mm aluminum frame assembles with push-button functionality.

# liahtweiaht hiah

# formulate lite system features at a glance:

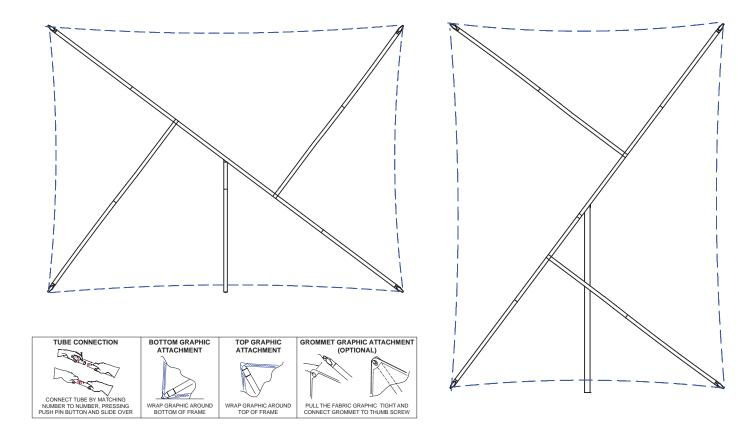
Large range of shapes and sizes



#### formulate lite is ideal for: formulate lite features: Conferences Takes less than 5 minutes to set up $\mathbf{Y}$ Customer self build Easy to store and ship $\mathbf{Y}$ Schools and colleges Configures to portrait or landscape Retail environments Kit includes: one frame, one dyesublimated stretch fabric graphic High visual impact and carry bag Storage carry case available as option

## impact structures

# take a look a closer look at our all new formulate lite - the five minute backwall:



## MATERIAL6

Dane 2 Pole

### panel & pole

Panel and Pole systems can be used to create a variety of stand designs using these well liked traditional structures.

With a choice of framed or frameless panels your options are endless and accessories can include lockable doors, curved panels, tabletops plus lots more and with these panels being durable and adaptable they are the perfect system for when you want to re-configure your design in the future.

# simple and e

# panel & pole system features at a glance:

Lightweight 😭

#### panel & pole is ideal for:

- Portable display systems
- Schools and colleges
- Room dividers
- Exhibitions
  - Conferences

Reconfigurable

Cost effective

Modular 🔶



No tools required

### arena4 gantry

# SV to U

### MATERIAL7

# arena4 gantry

#### arena4 gantry is ideal for:

